

Fire Safety Seminar



Regulatory Reforms II: Enhancing Safety & Efficiency

WELCOMING ADDRESS



Fire Safety Seminar FEB 2007




PLANS PREPARATION & SUBMISSION PROCEDURES

By Heng Chai Liang (Senior Consultant to CDD)



HANDBOOK 1

Plans Preparation and Submission Procedures





SCOPE

- Preparation of plans for approval
- Submission procedures for plans approval, consultation and waiver applications
- Assignment of reference numbers for these applications
- > Application forms



PLANS PREPARATION




- 1) The following plans shall be submitted to CDD:
 - i) Building Plan (BP) and where applicable,
 - ii) Air-conditioning & Mechanical Ventilation Plan (MV)
 - iii) Fire Protection Plan (FP)



Building Plans

e.g. site planning, means of escape, structural fire protection, etc.









• Air-conditioning & Mechanical Ventilation Plans e.g. smoke purging system, engineered smoke control system, etc.








Fire Protection Plans

e.g. sprinkler system, automatic alarm system, fire hosereels, wet and dry rising mains, etc.



















Current situation:

- i) Separate submissions for all the 3 types of plans
- ii) All the 3 types of plans submitted as a single plan
- iii) Not all 3 types of plans submitted



Note:

i) Upon approval of the fire safety plans, any subsequent change made to the approved fire safety design should be followed up with a submission of amendment plans to reflect the change.



2) The documents accompanying the plans shall be as follows:

| Types of plan submission | | | |
|---|--|--|--|
| Building Plan | Fire Protection Plan | Air-conditioning & Mechanical Ventilation Plan | |
| 2 sets of hardcopy plans and 1 softcopy; Application form; Practicing certificate of consultant; Occupancy load and exit capacity calculations; Unprotected opening calculation; and Other supporting documents, if any. | 2 sets of hardcopy plans and 1 softcopy; Application form; Practicing certificate of consultant; Sprinkler hydraulic calculation where applicable; and Other supporting documents, if any. | 2 sets of hardcopy plans and 1 softcopy; Application form; Practicing certificate of consultant; Pressurization staircase calculation where applicable; Smoke control calculation where applicable; and Other supporting documents, if any. | |



- 3) Plans shall be submitted on standard metric size sheets of the international A series;
- 4) Plans shall have on every sheet an outlined rectangular space measuring 150mm x 100mm provided at its top right hand corner for CDD official stamps and endorsement;
- 5) Plans shall have title blocks showing the project title, full names, addresses and signatures of the project consultant and the Building Owner / Developer / Management Corporation;



Illustration showing Format of Plan of Fire Safety Works

150mm **Space for CDD** 100mm approval stamp Consultant's main endorsement of fire safety 100mm compliance Scale of plan and legend to be Name / Address & indicated on every sheet of plan. 100mm **Signature of Consultant** Name / Address & Signature of **Building Owner / Developer /** 100mm **Management Corporation** Consultant's endorsement 100mm **Project Title** whether Fire Protection / **Mechanical Ventilation**

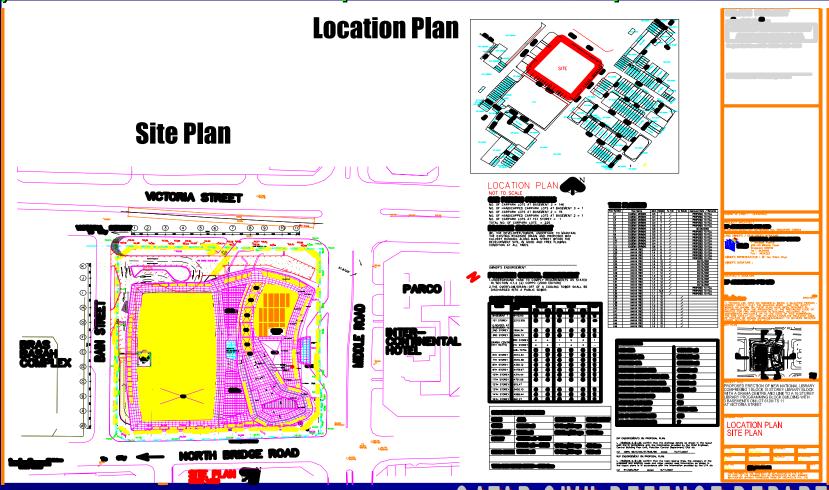
systems are affected

QATAR CIVIL DEFENCE DEPARTMENT

Miscellaneous



6) Plans to contain site plan and location plan

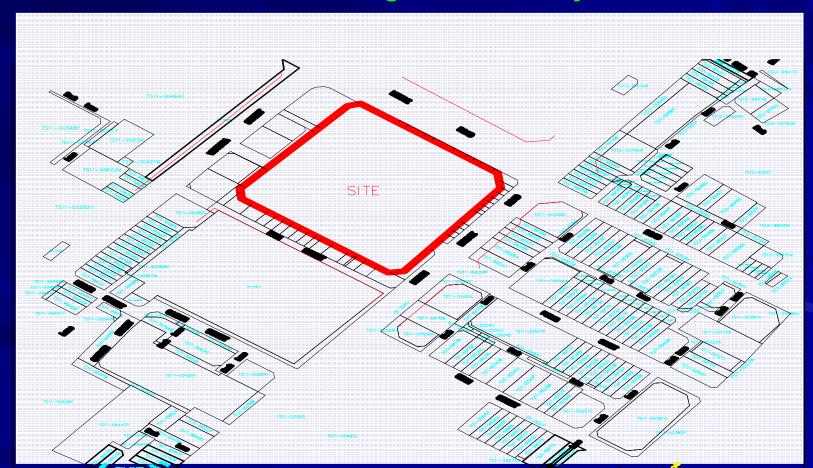




Cont'd

E.g. Location plan

- the coloured location of the lot relative to the neighbouring lots
- the various roads constituting the access layout of the lot.

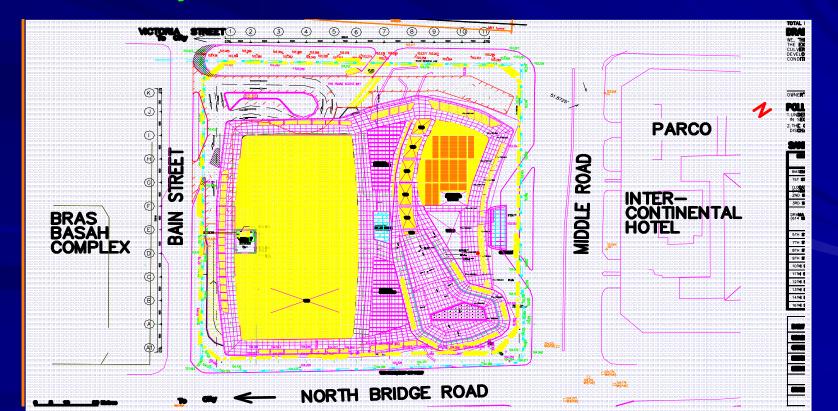




E.g. Site plan

Cont'd

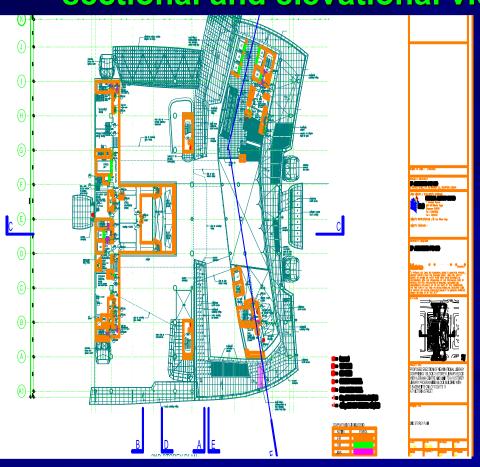
- means of access to the site and to the perimeter of each building for fire fighting vehicles;
- position and size of Fire Engine Hardstanding;
- location of existing public fire hydrants or internal private fire hydrants.

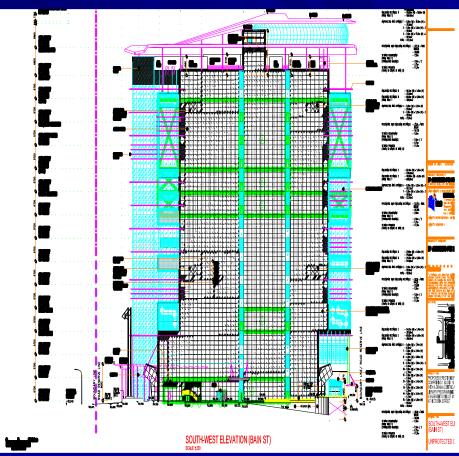




PROBLEMS ENCOUNTERED WITH PLANS SUBMISSION

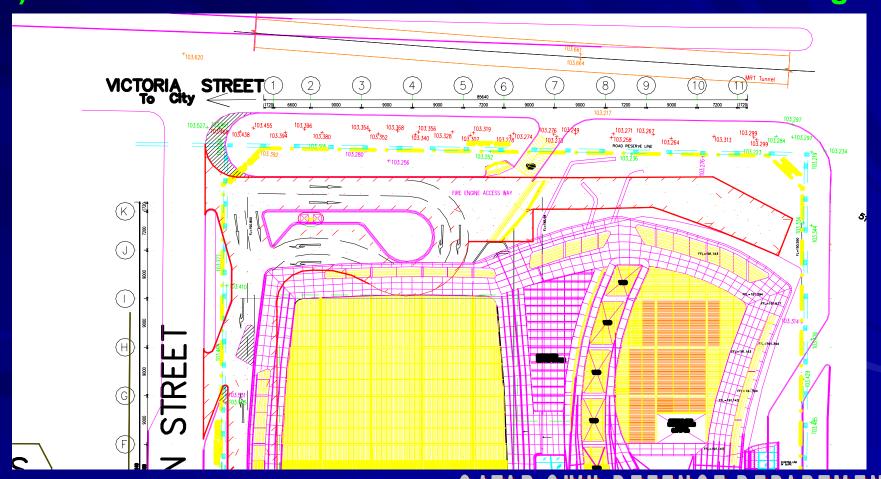
7) Plans to contain detailed layout plan including sectional and elevational views







8) Gridlines and dimensions to be shown in the drawings





9) Plans to contain proper legend & annotations in accordance with NFPA 170

HR - hosereel

₩ - WET RISER

₩ - DRY RISER

- STANDBY HOSEREEL

FAP - FIRE ACCESS PANEL

o4 - 9kg ABC DRY CHEMICAL 21A/70B

b ← 4.5kg ABC DRY CHEMICAL 13A/55B

COMPARTMENTATION LEGEND

| RATING | SYMBOL |
|--------|--------|
| 2HR | |
| 1HR | |
| ½HR | |



10) Plans to be drawn to appropriate scale, i.e.

- Location plan with ratio of at least 1:1000
- > Site plan with ratio of at least 1:500
- > Floor plan and roof plan with ratio of 1:100 or 1:200
- Cross-sectional drawings with ratio of 1:100 or 1:200
- Elevational drawings with ratio of at least 1:200



11) All proposed works, such as exit passageways, compartmentation, fire protection and mechanical ventilation systems, shall be shown coloured on plan and these shall be differentiated from deletion works, if any. And if renovation works are to be carried out, these works shall be differentiated from existing works.



- 12) Type of standards used for fire-related materials / equipments e.g. UL listed / FM approved.
- 13) Plans shall be prepared in accordance with NFPA 101. Should other codes be used, prior approval must be obtained from the Qatar Civil Defence, stating the areas of application and reasons.



14) WAIVER MECHANISM

- Avenue for applicant to write in to CDD to waive specific fire safety requirement.
 - Specific provision in fire code to be waived
 - Strong justifications for request
 - Alternative proposals to make up for the shortfall in fire safety



| 15) Endorsements on B | Building Plan: | |
|---|-----------------------|-----------------------|
| (1st endorsement) | | |
| " | | |
| Identification Card No. / P | assport No | being a |
| consultant hereby certify these plans have been de of the *NFPA 101 / | esigned in accordance | ce with the provision |
| (other relevant codes and the Managing Director of | | |
| | Name and signa | ture of consultant |
| | Address of con- | cultant |

Date

* Delete where applicable"



Cont'd

(2nd Endorsement)

> 'The fire safety works shown on this building plan do not affect the fire protection system and mechanical ventilation system in the building.'

OR

> 'The fire safety works shown on this Building Plan affect the *fire protection system / *mechanical ventilation system in the building and the *FP Plan / *ACMV Plan will be submitted separately within 45 days from the date of submission of the Building Plan.'

*Delete where applicable'



Cont'd

Endorsements on FP/ACMV Plan:

| " <mark>]</mark> , | Identification Card No. / | |
|----------------------|---------------------------------------|--|
| Passport No. | being a consultant hereby certify the | |
| the proposed | syste | |
| has been designed in | accordance with the provisions of | |
| | (please state the code used). | |
| | Name and signature of consultant | |
| | Address of consultant | |
| | Date | |

* Delete where applicable"



16) Qualification of Consultant to undertake endorsement on BP, FP and ACMV plans as follows:

| | Qualification of Consultants for Endorsement of Building Plans, Mechanical Ventilation & Fire Protection Plans | | | |
|---|---|----------------|---|---|
| | Building Type | Description | Type of Project | Discipline of Consultant |
| | Residential, Institutional, Commercial | Building Plans | a New building/ reconstruction/ extension of building | Registered Architect |
| | | | b Addition & Alteration & Change of use to building | Registered Architect or Registered Engineer (Civil/ Structural) |
| | Factory & | Building Plans | a New building/ reconstruction/ extension of building | Registered Architect or |
| S | Storage | | b Addition & Alteration & Change of use to building | Registered Engineer (Civil/ Structural) |
| | All | Mechanical | Registered Engineer (Mechanical) | |

Registered Engineer (Mechanical or Electrical)

Registered Engineer (Mechanical or Civil)

Registered Engineer (Mechanical)

| S/N | Building Type | Description | Type of Project | Discipline of C |
|-----|--|----------------|---|--------------------------------|
| 1 | Residential, Institutional, Commercial | Building Plans | a New building/ reconstruction/ extension of building | Registered A |
| | | | b Addition & Alteration & Change of use to building | Registered Arc Registered E |

Ventilation Plans

Automatic fire

alarm system plans

Automatic sprinkler & Fixed water spray/

foam system plans

hosereel system

plans

Rising mains & fire

2

3

4

5

6

All

All

All



Note: To refer to Fire Safety Handbook for additional information to be shown on the various types of plans



SUBMISSION PROCEDURES

- Plans approval application
- Consultation application
- Waiver application



PLANS APPROVAL PROCEDURE

For BP, FP and MV plans

No

Abbreviation:

CSC - Customer Service Counter

CDD - Civil Defence Department

BPC - Building Permit Complex

Optional – See flowchart Consult

Consultant consults CDD

Start

Optional – See flowchart

Consultant submits waiver application

Note: Changes to Handbook 1 (Pg 10 & 11)

i) Submission of preliminary project design for comments by CDD to be replaced with consultation, which is at consultant's discretion

Consultant submits plans approval application form together with plans/documents at CSC at BPC.

Registration counter checks if plans and documents are in order

- ii) Plans submission at BPC instead of CDD.
- iii) This flowchart applies to submission of BP, FP and MV plans.

In order?

Yes

Registration counter rejects plan application

Registration counter registers plans and issues * plans collection slip (Plans Collection Slip.doc)

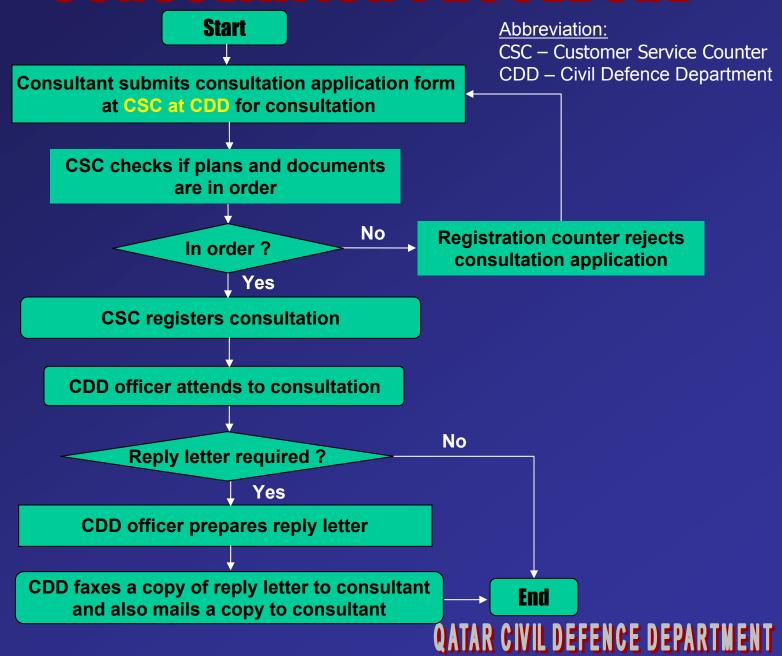
CDD faxes reply letter to consultant and contacts consultant to collect plans once ready

Consultant presents collection slip at the CSC at BPC to collect plans

End

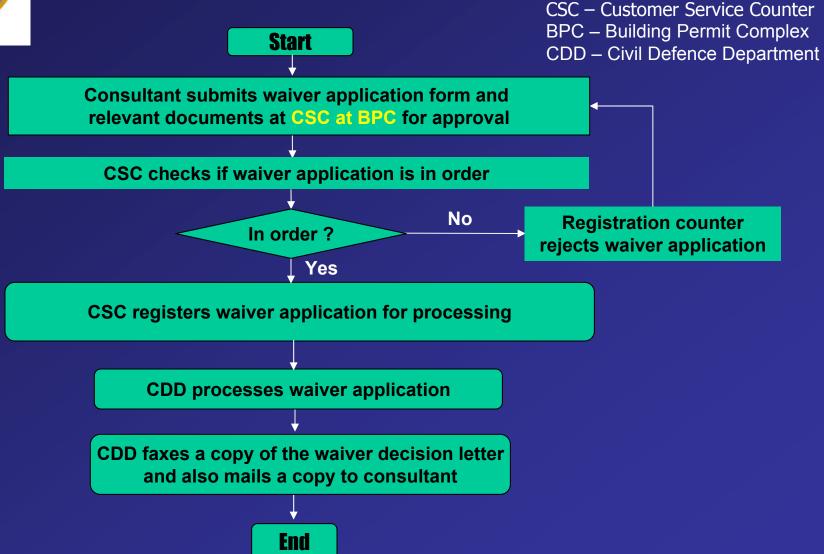


CONSULTATION PROCEDURE





WAIVER PROCEDURE



QATAR CIVIL DEFENCE DEPARTMENT

Abbreviation:



ASSIGNMENT OF REFERENCE NOS.

- Plans approval application
- Consultation application
- Waiver application



ASSIGNMENT OF REFERENCE NOS.

PLANS APPROVAL APPLICATION

Format of the plan reference number is proposed as follows:

Building Type:

- Commercial (C)
- Residential (R)
- Industrial (D)
- Institution (I)

Project Type

- New building works (N)
- Addition and alteration works to existing building (A)

e.g. CBP/N000001/0700

Year of plan submission

Type of plan:

- Building Plan (BP)
- Fire Protection Plan (FP)
- Mechanical Ventilation Plan (MV)

Running serial no.

No. of amendments for same project
e.g. 00 for new submission and 01, 02.... for subsequent amendments.



PLANS APPROVAL (Examples)

E.g. 1: New XYZ commercial project

CBP/N00010/0700

> New BP submission for a commercial project in year 2007

E.g. 2 : Changes to plan arising from clients requirements for XYZ commercial project

CBP/N00010/0701

> 1st amendment BP submission for same project

E.g. 3: Further changes to plan arising from written direction from CDD for XYZ commercial project

CBP/N00010/0702

> 2nd amendment BP submission for same project



• PLANS APPROVAL (Examples)

Cont'd

E.g. 4: Works involving FP to be carried out to XYZ commercial project CFP/N00010/0700

> FP plan submission for XYZ commercial project

E.g. 5 : Changes to FP plan for XYZ commercial project CFP/A00010/0701

> 1st amendment FP submission for same project



• PLANS APPROVAL (Further Examples)

E.g. 6: Renovation works involving BP to be carried out to existing ABC residential building

RBP/A00005/0700

> BP plan submission to existing ABC residential project

E.g. 7: Changes to BP plan for existing ABC residential building

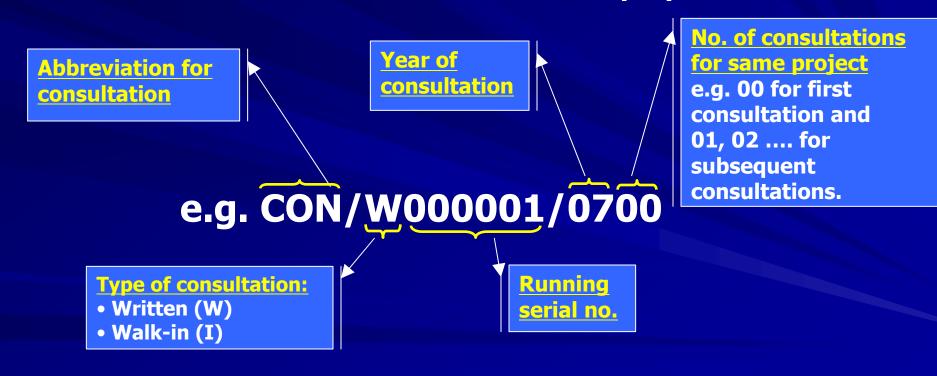
RBP/A00005/0701

> 1st amendment BP submission for same project



CONSULTATION APPLICATION

Format of the consultation reference number proposed as follows:





WAIVER APPLICATION

Format of the waiver reference number proposed as follows:

Abbreviation for waiver application

e.g. WVR/N000001/0700

No. of waiver applications for same project e.g. 00 for first waiver application and 01, 02 for subsequent waiver applications.

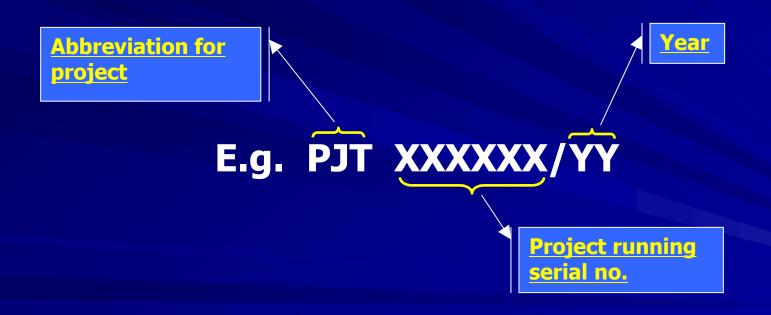
Project Type

- New building works (N)
- Addition and alteration works to existing building (A)

Running serial no.



- PROJECT REFERENCE NUMBER
- Group all the various reference numbers for the same project





PROJECT REFERENCE NUMBER (Example)

XYZ Commercial project has the following related applications under the following project reference number:

E.g. PJT 000128/07

- CON/W00075/0700
- CON/I00075/0701
- WVR/N00030/0700
- CBP/N00088/0700
- CFP/N00088/0700
- CMV/N00088/0700
- CMV/N00088/0701



APPLICATION FORMS

- Plans approval
- Consultation
- Waiver



APPLICATION FORMS

For the following applications:

- PLANS APPROVAL (<u>Application forms\Plan</u>
 Application form (r).doc)
- CONSULTATION (<u>Application forms\Consultation</u>
 <u>Application form (r).doc</u>)
- WAIVER (<u>Application forms\Waiver Application form</u> (<u>r</u>).doc)



POINTS TO NOTE

Plans approval application

- BP, FP and MV plans are to be separated
- Separate application form for each type of plan


Consultation application

- Each consultation to be limited to 30 mins.
- Consultation should only be confined to clarification or interpretation of the fire code or to comment on the acceptability of a proposed fire safety design



CONCLUSION

- > Submission procedures are streamlined to provide a more systematic and holistic approach to plans approval.
- ➤ With the handbook, CDD hopes that the overall quality of plans submission can be raised.





Shukran -